

Supplier Integration Starter Guide

myBuy GEP SMART

Roche's Procure to Pay Platform

Table of contents

- Introduction
- What myBuy means for you
- myBuy GEP SMART Supplier Integration
- Support Resources





Introduction



What is Roche doing?

 We are, in line with updating/replacing our enterprise resource planning (ERP) solutions, also changing and standardizing our Source to Pay solution landscape. One of the key aspirations is improved electronic supplier collaboration.

How do we do it?

• Deployment affiliate by affiliate over the next years. We try to minimize supplier impact, but it is unavoidable that there will be a transition period for our global suppliers supporting multiple Roche affiliates.



Our commitment to patients



At Roche we are serious about our commitment to patients and to society

By 2030 we aim to double the rate of medical advances, as well as patient access to novel, high-value medical diagnostics solutions.

What we need for this:



powerful partners that we can trust and rely on



digital tools and processes that can keep up with the rapid development and changing business needs



One step of the journey:

bringing together employees, partners and suppliers in one global, digital marketplace: myBuy GEP SMART





Benefits for suppliers



Harmonized entry point & one shared platform for all involved parties

 less back & forth communication offline / or process breaks through paperwork

faster processing times

Greater transparency

- all your transactions with Roche visible for you in one place
- accessible for anyone in your organization that needs to (no risk of orders getting lost in the mailbox of that one colleague who is on a month long extended leave)

myBuy GEP SMART
will provide a number
of benefits for our
suppliers

More control for you

changes in your email, postal address or contact person - no need to wait for someone at Roche you can instantly change it yourself

_ Dedicated tech support knowing all ins & outs of the tool

---All free of charge for our suppliers



IN SUMMARY:

easier, faster & more convenient interaction between your team & Roche





What does this mean for you?



We aim to ensure a smooth transition and try to reduce the burden for suppliers to a minimum, yet:

Due to the phased approach old and new approaches will have to run in parallel for a certain period (at the specific Roche site / affiliate, as well as globally if you are working with multiple Roche locations)



During the transition period, you will receive some of our purchase orders already via myBuy GEP SMART. Some orders will still be sent via the old systems (ARIBA, G2G etc). We aim to keep this phase to a minimum.

As a rule of thumb:

- If you received a PO via myBuy GEP SMART, please send the invoice via the same channel
- if it is a existing PO via ARIBA (also applicable for framework orders), invoices need to remain in ARIBA network.



If you are working with multiple Roche locations, you may have to use myBuy GEP SMART and old systems in parallel for a longer period of time, as some sites will make the move later than others.









FULL INTEGRATION

- Largest volume of transactions / annual spend
- Full integration between myBuy & supplier ERP for automated transactions
- Most comprehensive connection and seamless transactions





PORTAL ENABLEMENT

- Substantial volume of transactions / annual spend regular interaction with Roche
- Engagement via myBuy portal (receiving & confirming order, submitting invoices)
- Fast connection for a limited set of functionality

Supplier Integration Milestones









Within the next month

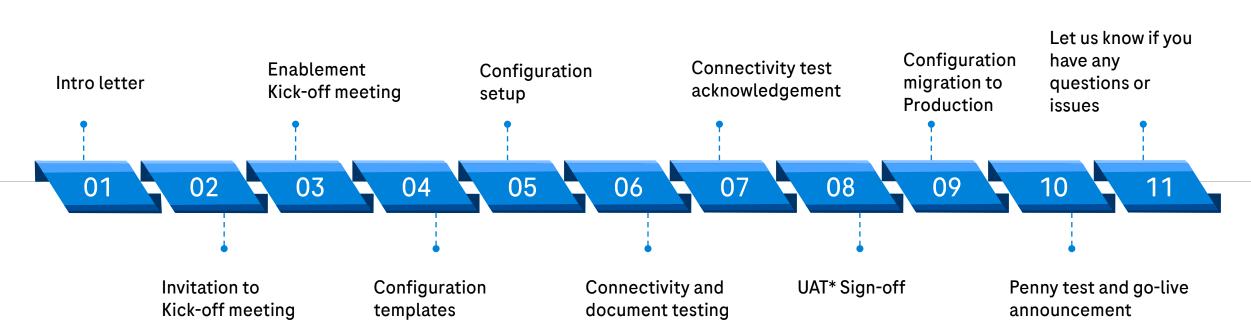


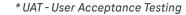
before golive



go live day







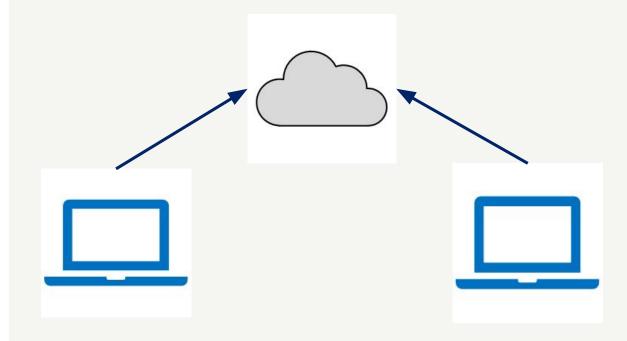


Project target

Enable full supplier integration to:

- receive Purchase Orders (PO)
- receive Change Orders
- submit advance shipping notice (ASN)
- submit invoices







Receive and send documents

Integration Survey Sheet

cXML is a text-based markup language that is fast becoming the standard for data interchange on the web

cXML documents contain data in the form of tag/value pairs for example:

<DeliverTo>JoeSmith/DeliverTo>





Outbound documents (buyer to supplier)

- · Purchase Order
- Change Order

Inbound documents (supplier to buyer)

- Functional Acknowledgment
- Purchase Order Response
- Change Request
- Advance Shipping Notice (ASN)
- Invoice



Integration Survey Sheet



Please fill out the required fields in the Integration Survey Sheet and submit the completed form to roche.gepsmart@gep.com.

Note: All the fields	highlighted in Ar	mber should be f	illed by the su	upplier					
Supplier Integration Survey- Configuration									
					3303	7			
UAT (Testing) Environment									
Documents	FromDomain	FromIdentity	ToDomain	Toldentity	SenderDomain	SenderIdentity	SenderPassword	SenderUserAgent	Punchout/PO Posting URL
PO			8					() (c	en en transfer des differentials de la constantial de la constanti
POA									https://api-smartinterfaceuateu.gep.com/supplierorderinbound/manual/paths/invoke
Invoice									https://api-smartinterfaceuateu.gep.com/supplierinvoiceinbound/manual/paths/invoke
Credit Memo		2). (c							https://api-smartinterfaceuateu.gep.com/supplierinvoiceinbound/manual/paths/invoke
ASN									https://api-smartinterfaceuateu.gep.com/supplierasninbound/manual/paths/invoke





Configure the Integration Setup

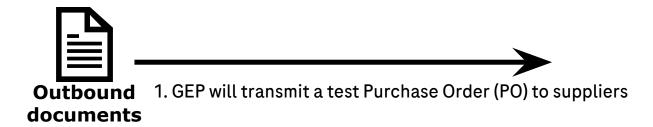
```
<cXML payloadID="636721832936834062.a5a03d5fefc04027aa3943968e20f403@GEPUATBIZ03.gep.com" timestamp=</pre>
"http://www.w3.org/2001/XMLSchema-instance">
   <Header>
       <From>
            <Credential domain="NetworkID">
                <Identity>GEP</Identity>
            </Credential>
       </From>
       <To>
            <Credential domain="NetworkID">
                <Identity>GEPN JDT</Identity>
            </Credential>
       </To>
       <Sender>
            <Credential domain="NetworkID">
                <Identity>GEPN_</Identity>
                <SharedSecret>qD165Z5w</SharedSecret>
            </Credential>
            <UserAgent>Supplier</UserAgent>
       </Sender>
   </Header>
```



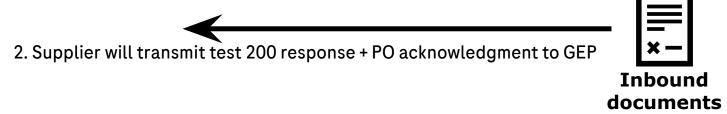
Document Testing



UAT test scenarios will be shared once connectivity test will be concluded.



4. GEP will acknowledge receiving the test invoice from supplier



3. Supplier will transmit test Invoice for the test PO to GEP





GEP Support Resources

GEP Customer Support is available 24x5

Email: support@gep.com

Phone: Call the number for your country or region

• Europe: +42 022 598 6501

• Switzerland: +41-445859014

• UK: +44-20-3478-6123

• USA: +1-732-428-1578

• Australia: +61-2-8518-1914

Asia: +91-22-6137-2148







Doing now what patients need next